F-SERIES ALL CABS PANEL ASSEMBLY BOX SIDE INNER - SERVICE KIT INSTRUCTIONS

KIT		
Part Number	Description	Quantity
FL34-95280A54-AK	Box Inner Side Panel 5.5' (RH)	1
SKFL34-95280A54-AA	Instruction Sheet	1
NOT INCLUDED IN KIT (PROCURE LOCALLY)		
Part Number	Description	Quantity
W707638-S900C	Blind Rivet	24
Motorcraft TA-1, 3M 8115 or Fusor 108B	Metal Panel Bonding Adhesive	1
1/2		

KIT		
Part Number	Description	Quantity
FL34-95280A55-AK	Box Inner Side Panel 5.5' (LH)	1
SKFL34-95280A54-AA	Instruction Sheet	1
NOT INCLUDED IN KIT (PROCURE LOCALLY)		
Part Number	Description	Quantity
W707638-S900C	Blind Rivet	24
Motorcraft TA-1, 3M 8115 or Fusor 108B	Metal Panel Bonding Adhesive	1

KIT		
Part Number	Description	Quantity
FL34-96280A54-AL	Box Inner Side Panel 6.5' (RH)	1
SKFL34-95280A54-AA	Instruction Sheet	1
NOT INCLUDED IN KIT (PROCURE LOCALLY)		
Part Number	Description	Quantity
W707638-S900C	Blind Rivet	28
W702512-S900C	Blind Rivet	2
Motorcraft TA-1, 3M 8115 or Fusor 108B	Metal Panel Bonding Adhesive	1

КІТ		
Part Number	Description	Quantity
FL34-96280A55-AL	Box Inner Side Panel 6.5' (LH)	1
SKFL34-95280A54-AA	Instruction Sheet	1
NOT INCLUDED IN KIT (PROCURE LOCALLY)		
Part Number	Description	Quantity
W707638-S900C	Blind Rivet	28
W702512-S900C	Blind Rivet	2
Motorcraft TA-1, 3M 8115 or Fusor 108B	Metal Panel Bonding Adhesive	1

SKFL34-95280A54-AA SHEET 1 OF 4



CPR © 2014 FORD MOTOR COMPANY DEARBORN, MICHIGAN 48121 10-14

KIT		
Part Number	Description	Quantity
FL34-98280A54-AM	Box Inner Side Panel 8.0' (RH)	1
SKFL34-95280A54-AA	Instruction Sheet	1
NOT INCLUDED IN KIT (PROCURE LOCALLY)		
Part Number	Description	Quantity
W707638-S900C	Blind Rivet	34
W702512-S900C	Blind Rivet	2
Motorcraft TA-1, 3M 8115 or Fusor 108B	Metal Panel Bonding Adhesive	1

KIT		
Part Number	Description	Quantity
FL34-98280A55-AM	Box Inner Side Panel 8.0' (LH)	1
SKFL34-95280A54-AA	Instruction Sheet	1
NOT INCLUDED IN KIT (PROCURE LOCALLY)		
Part Number	Description	Quantity
W707638-S900C	Blind Rivet	34
W702512-S900C	Blind Rivet	2
Motorcraft TA-1, 3M 8115 or Fusor 108B	Metal Panel Bonding Adhesive	1



SKFL34-95280A54-AA

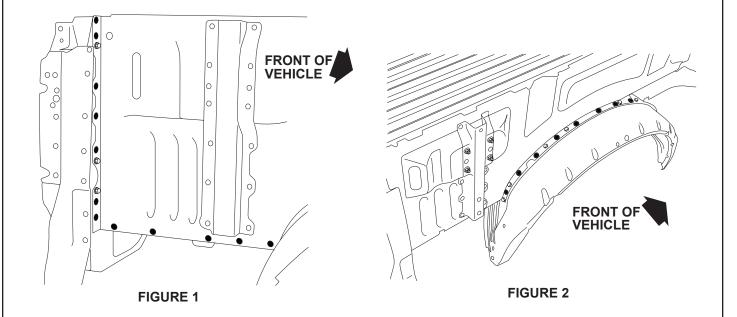
SHEET 2 OF 4

SERVICE GUIDELINES:

- Aluminum repairs should be performed in an area protected from steel working areas, and tools used in aluminum repair should be quarantined from steel repair tools.
- Replacement Self-Piercing Rivets (SPRs) are the preferred replacement during repair for original SPR locations, where feasible. Blind rivets are the next preferred replacement for original SPRs. In some cases, solid rivets may also be used as a replacement for SPRs. The figures will explicitly call out which rivets are possible.
- Replacement SPRs are to be installed adjacent to original SPR location.

NOTE: Do not install replacement SPR in original SPR hole.

- Blind rivets may be installed in original SPR holes, after they are reamed out to 6.5mm. Be sure to grind all surfaces of the flange smooth prior to blind rivet installation in original SPR locations.
- Flow Drill Screws (FDS) are to be replaced by blind rivets only. The original location of the FDS is used, but reamed out to 6.5mm.
- Rivets may be removed by drilling, grinding, or SPR gun set up as a rivet removal tool.
- Using heat (not exceeding 425 °F) to loosen a rivet bonded panel should only be done when all panels in the
 joint will be replaced or separated and new adhesive applied.
- Flange preparation for adhesive is to grind to clean metal with 80-120 grit, clean, and then apply the adhesive, spreading it out with an acid brush, covering any exposed aluminum.
- Clecos are an excellent way to hold the panels into position when fitting and drilling rivet holes.
- Black dots represent the location of twelve (12) blind rivets (W707638-S900C). (Refer to Figure 1).
- Black dots represent the location of eight (8) blind rivets (W707638-S900C). (Refer to Figure 2).





CPR © 2014 FORD MOTOR COMPANY DEARBORN, MICHIGAN 48121 10-14 SKFL34-95280A54-AA

SHEET 3 OF 4

FIGURE 3 RIVET LOCATIONS

- a. Black dots represent the location of three (3) blind rivets (W707638-S900C). (Refer to Figure 3).
 - 5.5 foot box one (1) blind rivets (W707638-S900C).
 - 6.5 foot box five (5) blind rivets (W707638-S900C).
 - 8.0 foot box eleven (11) blind rivets (W707638-S900C).

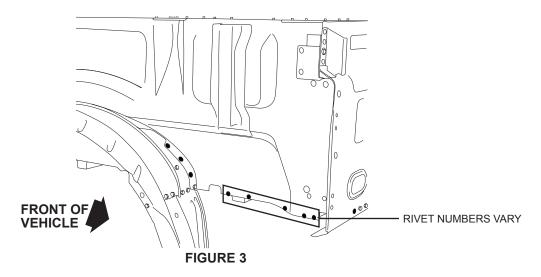
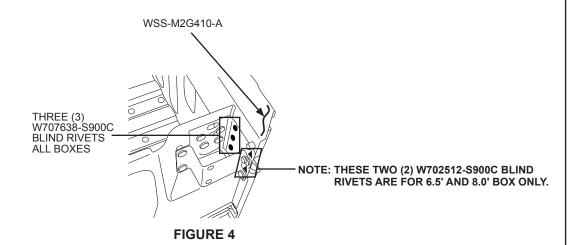


FIGURE 4 RIVET LOCATIONS

- a. Black dots represent the location of three (3) blind rivets (W707638-S900C). (Refer to Figure 3).
 - 5.5 foot box three (3) blind rivets (W707638-S900C).
 - 6.5 foot box five (5) blind rivets (W707638-S900C).
 - 6.5 foot box and 8.0 only foot box two (2) blind rivets (W702512-S900C).
 - (Refer to Figure 4) for box outer adhesive (WSS-M2G410-A) bead size 4mm width 2mm height.





CPR © 2014 FORD MOTOR COMPANY DEARBORN, MICHIGAN 48121 10-14 SKFL34-95280A54-AA

SHEET 4 OF 4